

County: Essex

Essex County West Caldwell Tech (13-1390-080)

2022-2023

Principal: Ms. Ayisha Robinson

School Website



973-412-2205



360 **Total Students**

District: Essex County Schools of Technology

West Caldwell, NJ 07006

620 Passaic Ave

34.4%

Students with Disabilities

9.2 years **Avg Teacher Experience**

09-12

Grades Offered

8.6% **English Learners** 72.5%

Economically Disadvantaged



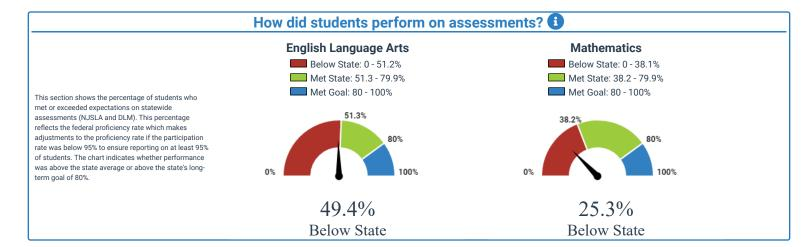
Student to Teacher Ratio

The summary reports are meant to provide parents, educators, and communities highlights from the district, along with a high-level summary of how well a school or district is performing. We encourage you to use these reports to:

- Learn more about this school or district by viewing the detailed report. Use the link in the "Jump to" menu at the top right.
- Start conversations with school community members and ask questions. Use the one-page guides on the Resources page for suggestions
- Engage with your school communities to identify where schools are doing well and where they can improve.

School Highlights Reported by the District:

- West Caldwell Tech received "Green Ribbon Schools" recognition in 2016 from New Jersey Department of Education.
- Recognized nationally as a National Blue Ribbon school
- Expanding dual college credit program









Start Conversations with school community members and ask questions. Use our guides for suggestions.



Engage with your school communities to identify where schools are doing well and



www.state.nj.us/education www.njschooldata.org



reportcard@doe.nj.gov







County: Essex

Essex County West Caldwell Tech (13-1390-080)

2022-2023

Principal: Ms. Ayisha Robinson

School Website



973-412-2205

District: Essex County Schools of Technology

620 Passaic Ave

West Caldwell, NJ 07006



This section shows percentage of students that were absent for 10% or more of the days enrolled with a comparison to the state average.



Percentage of students chronically absent(higher values represent higher risk)

Are students graduating? 1



Met State: 91.1 - 94.9%

Met Goal: 95 - 100%

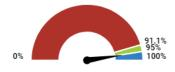
Five-Year Graduation Rate

Below State: 0 - 92.6%

Met State: 92.7 - 95.9%

Met Goal: 96 - 100%

This section shows the four-year and five-year graduation rates. These are the percentage of students who graduate high school within four or five years of entering high school.



95.3% Met Goal



95.7% Met State

Are students college and career ready?

AP/IB Courses:

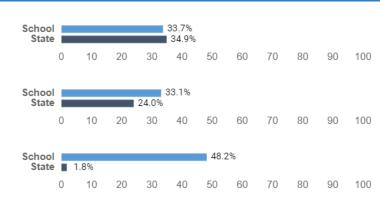
Percentage of 11th and 12th graders enrolled in one or more Advanced Placement (AP) or International Baccalaureate course (IB)

Dual Enrollment:

Percentage of 11th and 12th graders enrolled in one or more dual enrollment course, which is a course that allows high school students to enroll in college courses for credit prior to graduation

Industry-Valued Credentials:

Percentage of 9th-12th graders who earned one or more industry-valued credential during the school year. Industry-valued credentials are recognized degrees, diplomas, certificates, or certifications awarded for an





Learn More by viewing this full report and reports for other schools and districts.

Use the green menu bar at the top of the page to move between different sections of the report.



Start Conversations with school community members and ask questions. Use our guides for suggestions.



Engage with your school communities to identify where schools are doing well and where they can improve.



www.state.nj.us/education www.njschooldata.org



reportcard@doe.nj.gov

How to use this report?